Other flap fittings

- **▶** Flap support
- **KLS 10**

KLS 10

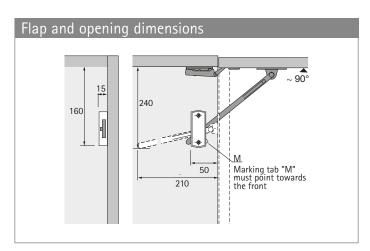


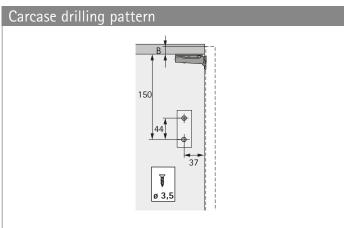
- For wooden front panels or framed wooden front panels
- Flap weight including handle max. 6 kg
- The flap is held open by a catch which is released when the flap is lifted slightly. Flap dimensions: height max. 500 mm / width max. 600 mm
- Suitable for use on the right
- Concealed hinges must be fitted at the top of the flap, please order separately
- Steel, nickel plated / plastic, white

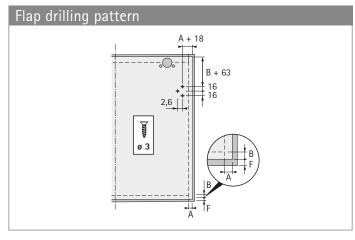
Page reference:

For concealed hinges, see page 25

Order no.	PU
0 013 239	1/10 ea.







Technik für Möbel

Hettich 343