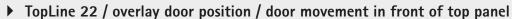

Sliding door system / top running



System components / 2-door



Top door runner set for front most door on left





- ▶ Set for wooden doors / wood / aluminium framed doors
- ► Set for door movement at the top
- Set contains all the parts required for the specified cabinet configuration

Set comprises:

- ▶ 2 running components for front most door
- ▶ 2 running components for rear most door
- 2 support blocks for runner profile
- 2 end stops
- ▶ Fixing material

Advice:

 Please order Silent System and profiles separately (see pages 112, 114 - 118)

Max. door thick- ness mm	Door centre distance (EB) mm	Order no.	PU
21	29	0 013 432	1 set
28	36	9 080 202	1 set

Top door runner set for front most door on right





- Set for wooden doors / wood / aluminium framed doors
- Set for door movement at the top
- ▶ Set contains all the parts required for the specified cabinet configuration

Set comprises:

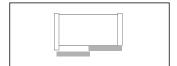
- ▶ 2 running components for front most door
- 2 running components for rear most door
- ▶ 2 support blocks for runner profile
- 2 end stops
- Fixing material

Advice:


 Please order Silent System and profiles separately (see pages 112, 114 – 118)

Max. door thick- ness mm	Door centre distance (EB) mm	Order no.	PU
21	29	0 013 431	1 set
28	36	9 080 201	1 set

Silent System soft closing set







- Suitable for wooden or framed doors
- For max. door weight 50 kg
- Upgradeable
- ▶ Plastic, grey

Set comprises:

- 2 soft closing elements
- 2 activators
- ▶ 4 Silent System connectors
- 2 end stops
- Fixing material

Advice:

▶ Please order fitting sets and profiles separately

Order no.	PU
9 084 432	1 set

